



table of contents

- 2 Match Staff
- 3 Match Schedule (All times are EASTERN)
- 4 Range Map
- 5 Sponsors
- 8 General Match Rules/ Prizes & Awards
- 10 Stages

All EAGC times are EASTERN!

Welcome to East Alabama Gun Club!

Be safe, make some noise, and enjoy your time on our ranges!

For emergency, dial 911.

Range address: 200 Highway 169 South Phenix City, AL 36869

A special thanks goes out to our match nurses, who will be assisting in our registration and concessions area throughout the match:

Ashley Lindsey, RN Amanda Graham, RN Joy Parramore, RN

EAGC Range Contacts:

Alan Lavender, Owner/President: 706.888.3140

Mark Kauder, Vice President: 706.593.4804

Jason Hammett, Senior Range Officer: 706.577.5065

Leigh Lavender, Owner/Manager: 706.505.4573



<u>Match Director</u> Mark Kauder,

EAGC Vice President

Quartermaster Alan Lavender,

EAGC President/Owner

Range Master Ken Wilcox

Match Planning Committee

Mark Kauder Alan Lavender Leigh Lavender Jason Hammett Joel Keagy Ken Rose

Statistics JC Wren

Match Staff

Jonathan Savage, Graphic Design
Nathan Leduc, Photographer
Leigh Lavender, Public Relations
Madison Schwandt, Shirts/Concessions
Ashley Lindsey, RN; Registration
Amanda Graham, RN; Registration
Joy Parramore, RN; Concessions
Kenneth Hope, Parking & Support
Robert Hardee, Parking & Support
Chris Stearns, Parking & Support
Troy Thaxton, Parking & Support
Comer Butler, Parking & Support

Range Officers/Stage Support:

Joe Kersey
Peter Sattham
Brad Griffin
Carmen Lout
Kevin Prickett
Edward Marshman
Charles Mitchell
Steve Gannaway
Eddie Hughes
Zack Jones

Range Officers/Stage Support:

Johnny Reed
Jake Reed
Jason Hammett
Adam Reames
Joel Keagy
Robert Jones
Jonathan Jones
Clint Van Hoy
Will Jones
Jerry Burch
Kelcey Hines
Peter Adams

Robert Adams

Ben Beavers
Carlo Calingasan
Ric Peden
Raymond Tan
Allen Bunn
Tori Bunn
Casey Theriot
Randy Arrowood
Chris Vaughn
Grant Arrowood

Joe Peel

Beth Peel

Allan Parrish

Casev Ryan Bruce Braxton Daniel Kinsler Thomas Turner Mark Ruschak Eric Canada William Kodadek Dave Mueller Iim Norman Robert Garrett Mike Stevenson Steve Gulley Darrell Wallace Thomas Knight Michelle Peel Samantha Peel Robert Linscheid

Mark Golson Gilbert Perez David Nicholson



ALL EAGC TIMES ARE EASTERN!!!!

Thursday, March 13:

3:00pm. - 6:00pm. only - Registration Open.

6:30pm. - Range Closed.

Friday, March 14:

6:30am. - Gate Opens

7:00am. - Registration Opens

7:45am. SHARP - Shooters' Meeting

8:00am. - Shooting Begins

Saturday, March 15:

6:30am. - Gate Opens

7:00am. - Registration Opens

7:45am. SHARP- Shooters' Meeting

8:00am. - Shooting Begins

5:45pm. (approximately) - Awards

FRIDAY, MARCH 14 ALL TIMES ARE EASTERN.

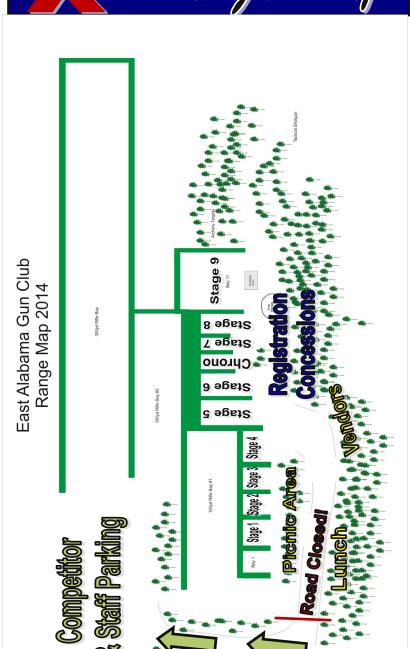
Stage	1	2	3	4	5	Stage	6	Chrono	7	8	9
8:00	11	12	13	14	15	8:00	16	17	18	19	20
8:50	20	11	12	13	14	8:50	15	16	17	18	19
9:40	19	20	11	12	13	9:40	14	15	16	17	18
10:30	18	19	20	11	12	10:30	13	14	15	16	17
11:20	17	18	19	20	11	11:20	12	13	14	15	16
12:10	Lunch	Lunch	Lunch	Lunch	Lunch	12:10	11	12	13	14	15
12:40	16	17	18	19	20	1:00	Lunch	Lunch	Lunch	Lunch	Lunch
1:30	15	16	17	18	19	1:30	20	11	12	13	14
2:20	14	15	16	17	18	2:20	19	20	11	12	13
3:10	13	14	15	16	17	3:10	18	19	20	11	12
4:00	12	13	14	15	16	4:00	17	18	19	20	11

SATURDAY, MARCH 15 ALL TIMES ARE EASTERN.

Stage	1	2	3	4	5	Stage	6	Chrono	7	8	9
8:00	1	2	3	4	5	8:00	6	7	8	9	10
8:50	10	1	2	3	4	8:50	5	6	7	8	9
9:40	9	10	1	2	3	9:40	4	5	6	7	8
10:30	8	9	10	1	2	10:30	3	4	5	6	7
11:20	7	8	9	10	1	11:20	2	3	4	5	6
12:10	Lunch	Lunch	Lunch	Lunch	Lunch	12:10	1	2	3	4	5
12:40	6	7	8	9	10	1:00	Lunch	Lunch	Lunch	Lunch	Lunch
1:30	5	6	7	8	9	1:30	10	1	2	3	4
2:20	4	5	6	7	8	2:20	9	10	1	2	3
3:10	3	4	5	6	7	3:10	8	9	10	1	2
4:00	2	3	4	5	6	4:00	7	8	9	10	1



range map







URFAIR MEVANTAGE























Custom Sound Management www.hear-pro.com

www.us.glock.com











www.xtremebullets.com

<u>eomirabations</u>

GOLD level contributors

Burris Optics

Redding Reloading Equipment

www.burrisoptics.com

www.redding-reloading.com

Brownell's

Shoot Steel Targets

www.brownells.com

www.shootsteel.com

Max's Choice

Sierra Bullets

www.maxschoice.com

www.sierrabullets.com

Grizzly Targets

Starline Brass

www.grizzlytargets.com

www.starlinebrass.com

Wilson Tools

Hogue

www.lewilson.com

www.getgrip.com

SILVER level contributors

Battlefield Technologies

Otis Technology

www.otisgun.com

Gun Goddess

Zero Bullets

www.gungoddess.com

www.zerobullets.com

BRONZE level contributors

Brian Enos

Battle Arms Development

Decot Hy-Wyd

Krieger Barrels

VZ Grips



general match rules

THESE POLICIES ARE JUST AS IMPORTANT AS THE RULES. SHOOTERS ARE EXPECTED TO READ AND UNDERSTAND ALL THE CONTENTS OF THIS MATCH PUBLICATION. QUESTIONS WILL BE ANSWERED AT THE SHOOTERS' MEETING.

COMPETITOR AGREEMENT: By competing in this event, you attest that you have read, you understand and you agree to comply with the match rules and regulations.

COLD RANGE: This match is being held on a Cold Range. Firearms will not be handled anywhere on the range except in designated safety areas or under the direct supervision of a certified staff Range Officer. Handling firearms in parking areas is deemed unsafe gun handling.

SAFETY AREA: Safety areas are located around the range to un-bag and holster or un-holster and bag guns, and also for dry fire practice and gun repair, etc. No ammunition may be handled in any safe area.

RULES: The match rules are found in the USPSA Practical Shooting Handbook, Current Edition.

DRAWINGS & DIMENSION: Drawings and dimensions shown in this booklet are approximate and may change due to safety or production considerations. There may be additional no-shoots, vision barriers, or other changes. Inspect each stage carefully and listen to the squad briefing.

OBEY YOUR R.O.'S: Range Officers are here to assist you in completing a safe shooting contest. If there are indications that you are becoming unsafe, attempts will be made to warn you. If your gun handling has become unsafe, you will be stopped. When you hear **STOP!**, or a similar command, **STOP** with the gun muzzle pointing safely down range, finger outside the trigger guard, safety on, and await further instructions.

SET STEEL & PASTE TARGETS: Competitors are expected to stay together as a squad, and if requested, to paste, set steel, and help maintain efficiency on each stage.

HAZARD AREAS: Watch where you walk. For safety, some areas may be roped off.

ALCOHOL: Alcohol may not be consumed anywhere on the range. Competitors violating this policy will be disqualified and asked to leave the range.

EYE & EAR PROTECTION: All competitors must wear eye and ear protection while on the line. Eye protection is required to be worn by *everyone* while on the range.

SPECTATORS: Everyone must wear eye protection while on the range and ear protection is strongly suggested. Climbing on berms is not allowed. Children must be under the *direct supervision* of a parent.

DRESS CODE: Practical shooting is a sport. No camouflage outfits (excluding active duty military), controversial slogans or other items of dubious taste are to be displayed or worn. The Match Director will be the final arbiter of dubious taste.

Continued...

...general match rules continued...

LOST BRASS: This is a lost brass match. As a matter of efficiency, all brass collected from the East Alabama Gun Club range is deposited in the designated range pails at the conclusion of the match. Brass is distributed to the range officers at the conclusion of the match in consideration of their hard work

IMPENETRABLE: All targets, no-shoots, vision barriers, and hard cover zones are impenetrable to a full bullet diameter. Bullets holes that are partially or fully in the non-scoring border will score according to the circumstance. "Unless specifically described as 'soft cover' in the written stage briefing, all props, walls, barriers, vision screens and other obstacles are deemed to be impenetrable 'hard cover'." (9.1.6).

HANDICAPPED SHOOTERS: Competitors may request a penalty in lieu of the stated course requirements by reason of incapacity from previous injury. This must be requested prior to shooting the stage. The Range Master or the CRO only will accept any such requests and the RM will make the decision as to what penalty will apply.

BE ON TIME: Report to the stages on time, and be ready to shoot. Assist with pasting and resetting targets as necessary. Stay at the stage until all members of your squad have shot. It is OK for your squad to move ahead of schedule, but do not skip ahead of another squad.

CHRONOGRAPH: Chronograph stage will be conducted in accordance with USPSA Handgun Rules, June 2010 Edition, Appendix C-2.

VISION BARRIERS: Vision barriers, walls, and props in this match are considered to go from the

Awards/Trophies:

Trophies will be awarded to Division Winner and Alabama Sectional Champion in each division, and in all divisional classifications with over 4 participants. Category Awards (Junior, Lady, etc.) will be awarded in each Division with at least 3 qualifying shooters. Trophy and Cash Prizes will be awarded based on 4/8/12/16 participants. Only first place will be awarded in Unclassified classification. These placing and payouts are based on the number of shooters entered by 1 March. We have to have a cutoff date for trophies to be made, checks to be cut, etc. Prizes donated by sponsors are distributed to competitors via blind drawing prior to the match, and presented in the shooter's welcome bag. Please thank the appropriate sponsor for your prize!





East Alabama Gun Club V is for Valor Course designer: Mark Ruschak



Standing inside the shooting area, Strong hand under Weak Hand (one hand covering the other) on the mark on the wall. Handgun is loaded and holstered as per **Start Position:**

ready rule 8.1.

Procedure: On signal engage targets as you are able from within the shooting area. (Please Note

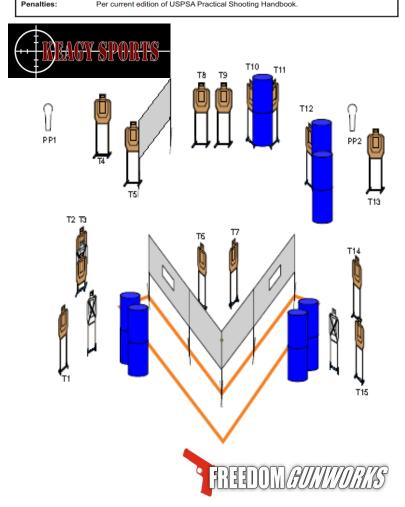
T-6 & T-7 Require 3 Shots). Comstock, 34 rounds, 170 points

Scoring: Targets:

15 Metric, 2 Mini-Pepper Poppers Best 2/paper, except T-6 & T-7 which are best 3/paper, Steel must Fall Scored Hits: Start - Stop:

Audible - Last Shot

Per current edition of USPSA Practical Shooting Handbook.





East Alabama Gun Club **Old West Shootout** Course designer: EAGC



Standing inside the shooting area , facing up range, toes on marks, head & feet pointed straight up range, shoulders squared with the backstop, and arms relaxed at sides. Start Position:

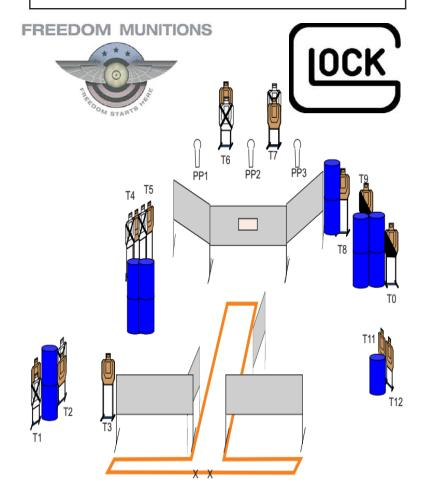
Handgun is loaded and holstered as per ready rule 8.1

On signal engage targets as you are able from within the shooting area. Procedure:

Comstock, 27 rounds, 135 points 12 Metric, 3 Mini-Pepper Poppers Scoring: Targets: Best 2/paper, Steel Must Fall Scored Hits:

Audible - Last Shot Start - Stop:

Per current edition of USPSA Practical Shooting Handbook. Penalties:





East Alabama Gun Club **bASS aCKWARDS** Course designer: Cool Springs Gun Club



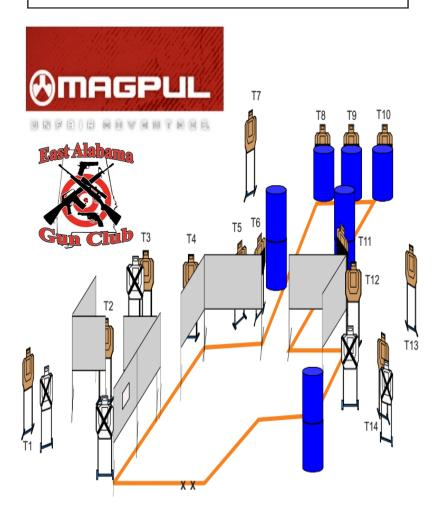
Start Position: Standing inside the shooting area, fingers touching head above ears, heels on marks. Handgun is loaded and holstered as per ready rule 8.1.

On signal engage targets as you are able from within the shooting area. Procedure:

Comstock, 28 rounds, 140 points Scoring:

Targets: Scored Hits: Start - Stop: Best 2/paper

Audible - Last Shot
Per current edition of USPSA Practical Shooting Handbook. Penalties:





East Alabama Gun Club Barreloid Course designer: EAGC



Start Position: Standing inside the shooting area, heels on marks, arms relaxed at sides. Handgun is

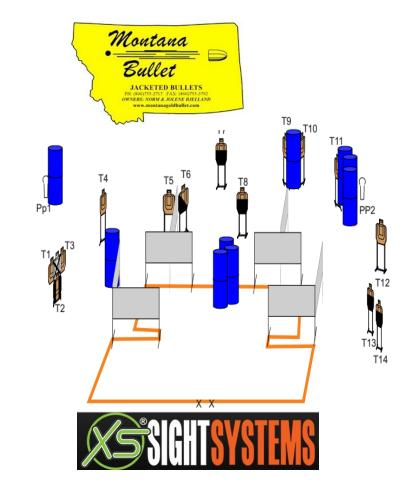
loaded and holstered as per ready rule 8.1.

On signal engage targets as you are able from within the shooting area. Procedure:

Scoring: Comstock, 30 rounds, 150 points Targets: 14 Metric, 2 Mini-Pepper Poppers Scored Hits: Best 2/paper, Steel Must Fall

Start - Stop: Audible - Last Shot

Penalties: Per current edition of USPSA Practical Shooting Handbook.







East Alabama Gun Club Speed - The Sequel Course designer: Mark Kauder



Start Position: Standing outside shooting area, toes on marks, arms relaxed at sides. Handgun is

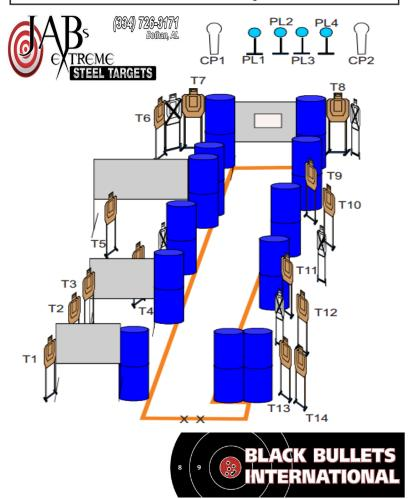
loaded and ready per 8,1.1 and 8.1.2.

Procedure: On signal engage the targets as you are able from within the shooting area.

Comstock, 34 rounds, 170 points 14 Classic, 4 Plate, 2 Classic Poppers Scoring: Targets:

2 Best, Steel must fall Scored Hits: Start - Stop: Audible - Last Shot

Per current edition of USPSA Practical Shooting Handbook. Penalties:





East Alabama Gun Club Hiter and Yon Course designer: Jack Suber

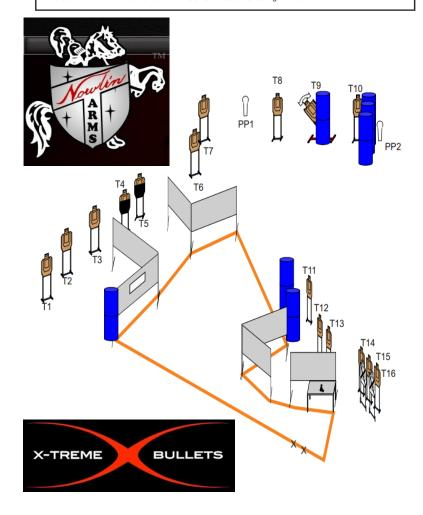


Start Position: Standing outside the shooting area, Toes on marks. Handgun is loaded and placed with trigger over the mark on the table.

Procedure: On signal engage targets as you are able from within the shooting area.

Comstock, 34 rounds, 170 points 16 Metric, 2 Mini-Pepper Poppers Scoring: Targets: Scored Hits: Best 2/paper, Steel Must Fall Start - Stop: Audible - Last Shot

Penalties: Per current edition of USPSA Practical Shooting Handbook.



X stage 7



East Alabama Gun Club Chock Full of Targets Course designer: EAGC



Start Position: Standing, facing down range, toes on marks.. Handgun is loaded and holstered as per

ready rule 8.1.

Procedure: On signal engage targets as you are able from within the shooting area.

Scoring: Comstock, 24 rounds, 120 points Targets: 10 Metric, 2 MPP, 2 PP Scored Hits: Best 2/paper, Steel Must Fall Start - Stop: Audible - Last Shot

Penalties: Per current edition of USPSA Practical Shooting Handbook.



Stage 8



East Alabama Gun Club StoneHenge Course designer: EAGC



Start Position: Standing inside the shooting area, Heels on marks. Handgun is loaded and

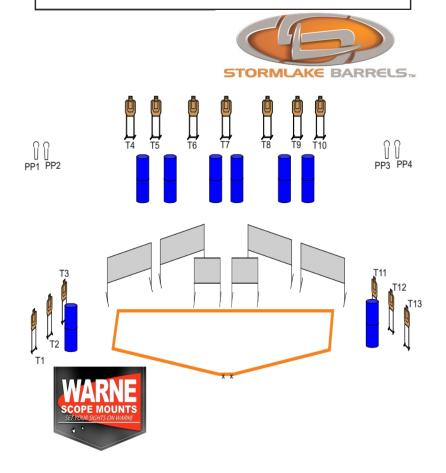
holstered as per ready rule 8.1.

Procedure: On signal engage targets as you are able from within the shooting area.

Scoring: Comstock, 30 rounds, 150 points
Targets: 13 Metric, 4 Poppers
Scored Hits: Best 2/paper, Steel must fall
Start - Stop: Audible - Last Shot

Start - Stop: Audible - Last Shot
Penalties: Per current edition of

Per current edition of USPSA Practical Shooting Handbook.







East Alabama Gun Club **Shoot-Scoot Boogie** Course designer: Cool Springs Gun Club



Start Position: Standing inside the shooting area, Palms flat on marks. Handgun is loaded and

holstered as per ready rule 8.1.

On signal engage targets as you are able from within the shooting area. Procedure:

Scoring: Comstock, 30 rounds, 150 points

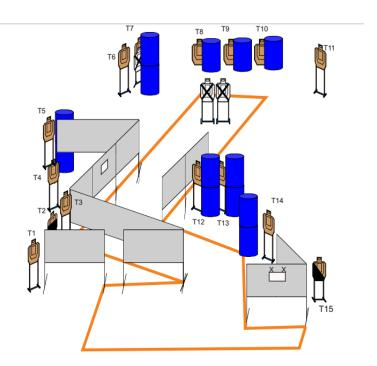
Targets: 15 Metric, Scored Hits: Best 2/paper Start - Stop: Audible - Last Shot

Penalties: Per current edition of USPSA Practical Shooting Handbook.



www.hear-pro.com























































SELECTION. SERVICE. SATISFACTION.





















